New SLV Module (LDP)

Release Notes V. 1.2







Table Of Contents

Accessing the LoanDock Portal (LDP)	Pg. 03
SLV Video Tutorials Guide	Pg. 05
How to submit single or multiple SLVs simultaneously	Pg. 06
How to save a request as a draft	Pg. 06
How to review and download the decision report	Pg. 07
Preview of the SLV decision report	Pg. 07
Submit pending documents and view document history	Pg. 08
NEW! How to withdraw a request	Pg. 08
NEW! How to delete a SLV	Pg. 09
NEW! How to resubmit a SLV	Pg. 09

Vision Statement

We are thrilled to announce the upcoming release of LoanDock Portal (LDP), our cutting-edge solution designed to revolutionize the way we manage loans. This platform promises to enhance data visibility and streamline decision-making, ensuring a more efficient and user-friendly experience for all stakeholders.

LoanDock Portal (LDP) represents a significant leap forward in our commitment to operational excellence and innovation. It is crafted to be your centralized source of truth for all loan-related activities, equipped with advanced automation and streamlined processes for maximum efficiency.

Overview Of Software And Purpose

The LoanDock Portal (LDP) will initially serve our delegated partners.



SLV Module - Released On

December 20th, 2023

Partners can now submit an exception request through the portal and get real-time visibility, notifications of status changes, and final approvals generated within the platform. This will replace the previous workflow of filling out and sending the PDF form, instead, all the resources needed to get the exception approved will be available within LDP.



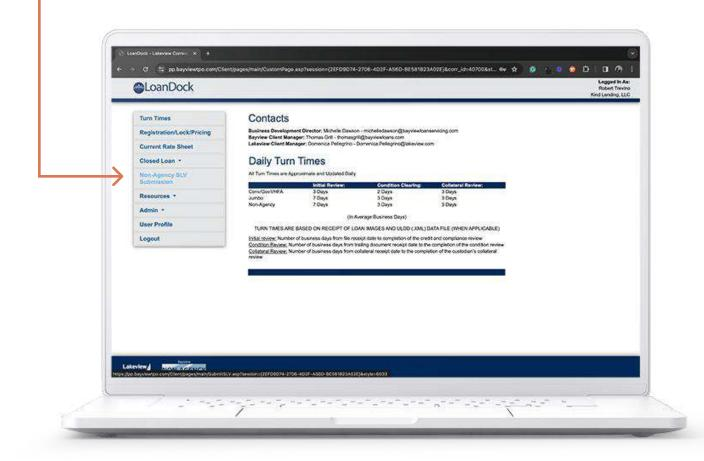
Accessing The LoanDock Portal (LDP)



Login Normally To Your LoanDock Portal

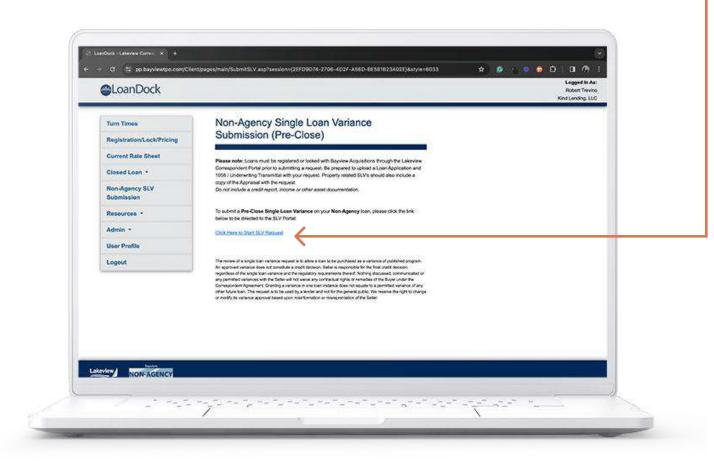


Click on "Non-Agency SLV Submission" highlighted in blue on the left side of the navigation bar



Click on the link "Click here to start SLV request"

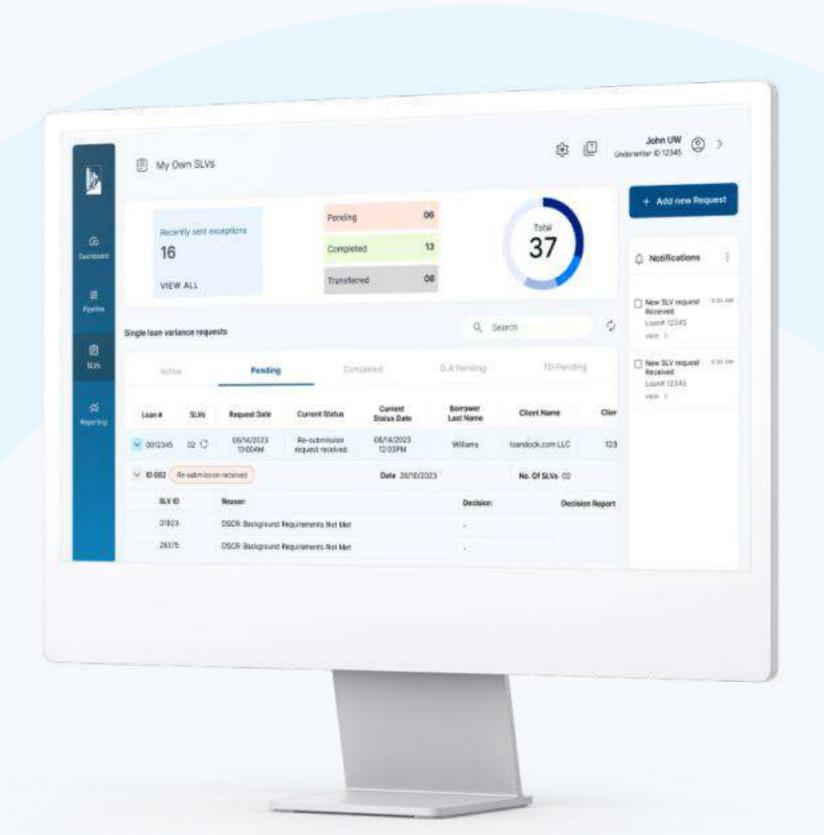
indicated on the screen and the system will redirect you to the new SLV module within LDP



Click Here To Login

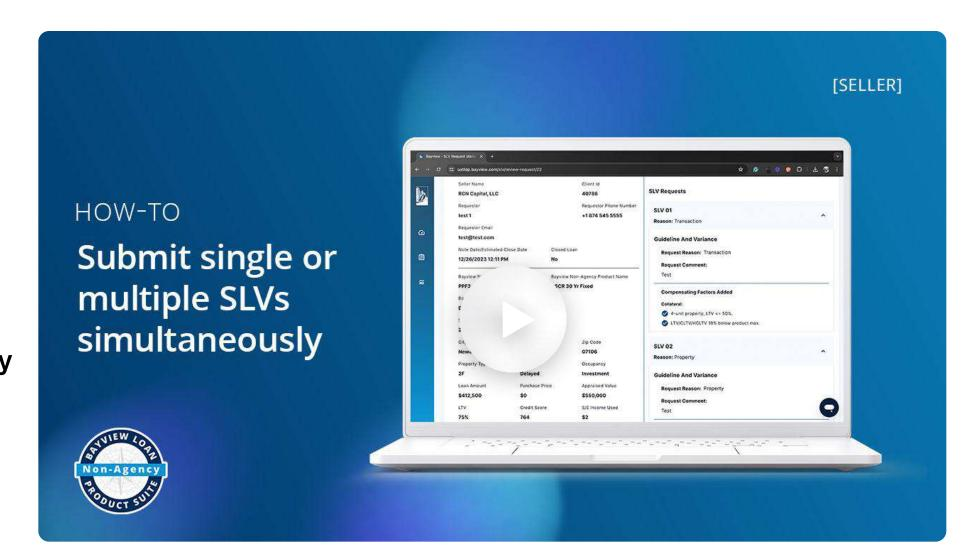


SLV Video Tutorials Guide



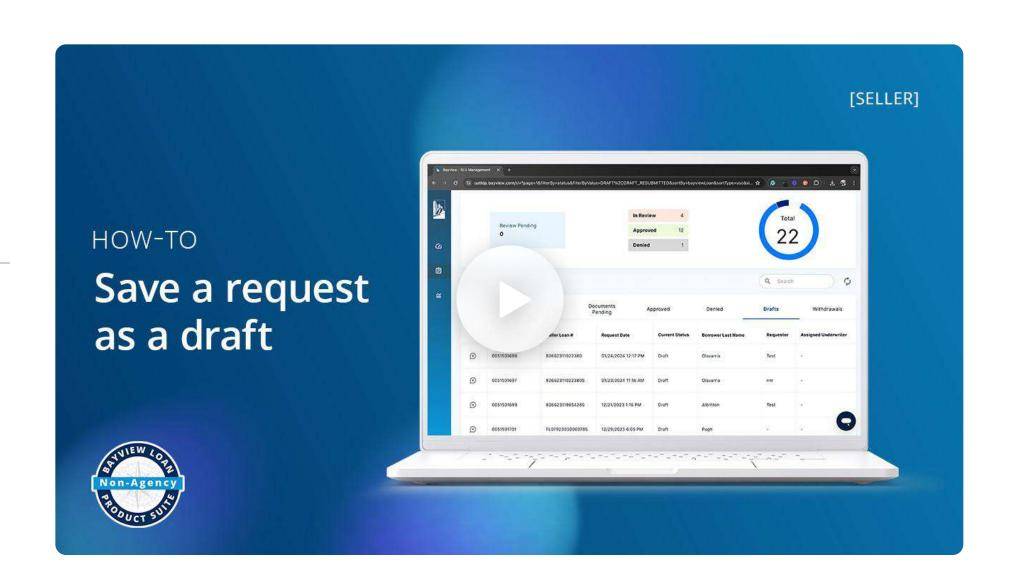
How To Submit Single Or Multiple SLVs Simultaneously

Click here to play



How To Save A Request As A Draft

Click here to play

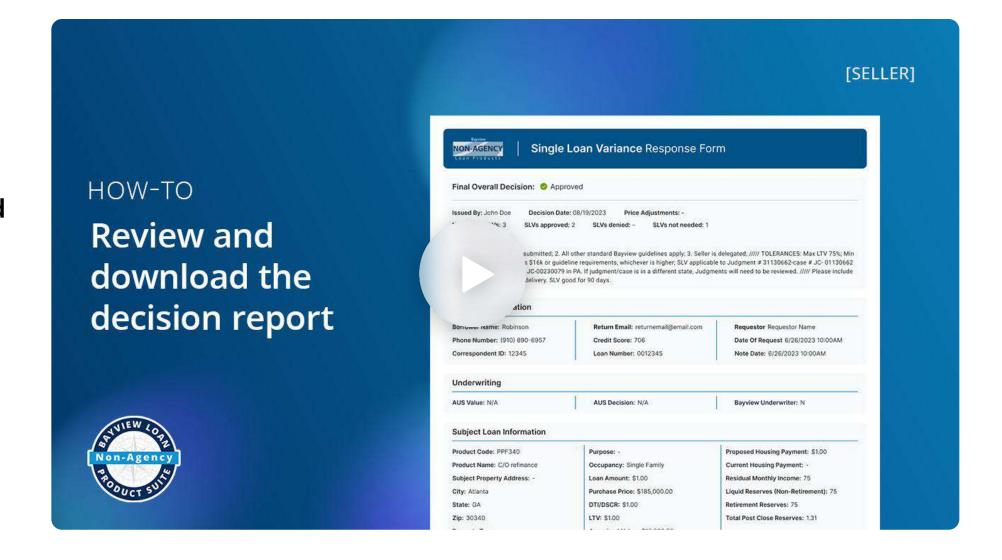




© 2024 Community Loan Servicing, LLC. NMLS #2469. This information is for lending institutions only, and not intended for use by individual consumers or borrowers. These programs are offered to qualified residential lending institutions and are not applicable to the general public or individual consumers. Equal Housing Lender.

How To Review And Download The Decision Report

Click here to play



Preview Of The SLV Decision Report

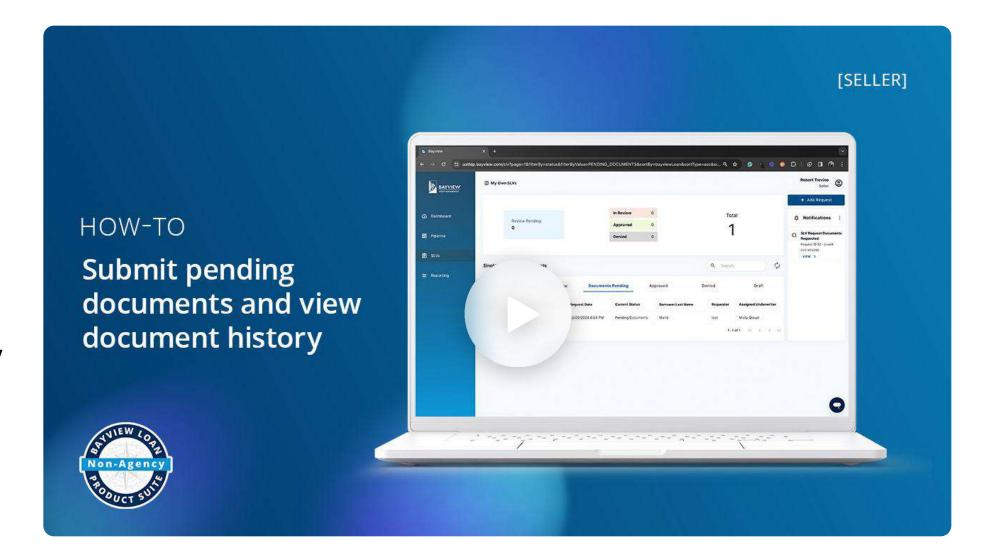




© 2024 Community Loan Servicing, LLC. NMLS #2469. This information is for lending institutions only, and not intended for use by individual consumers or borrowers. These programs are individual consumers. Equal Housing Lender. consumers or borrowers. These programs are offered to qualified residential lending institutions and are not applicable to the general public or

Submit Pending Documents And View Document History

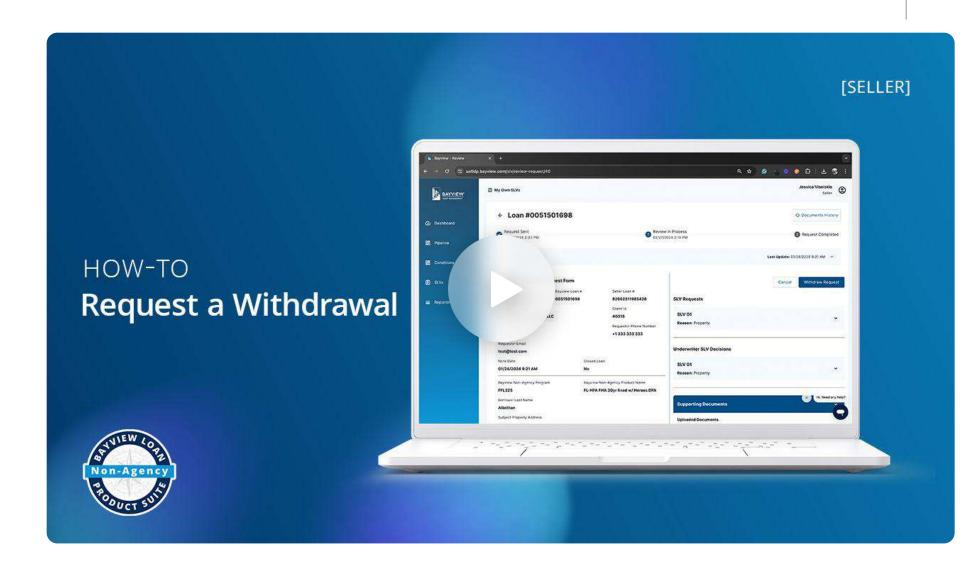
Click here to play



How To Request A Withdrawal

5

Click here to play





© 2024 Community Loan Servicing, LLC. NMLS #2469. This information is for lending institutions only, and not intended for use by individual consumers or borrowers. These programs are offered to qualified residential lending institutions and are not applicable to the general public or individual consumers. Equal Housing Lender.

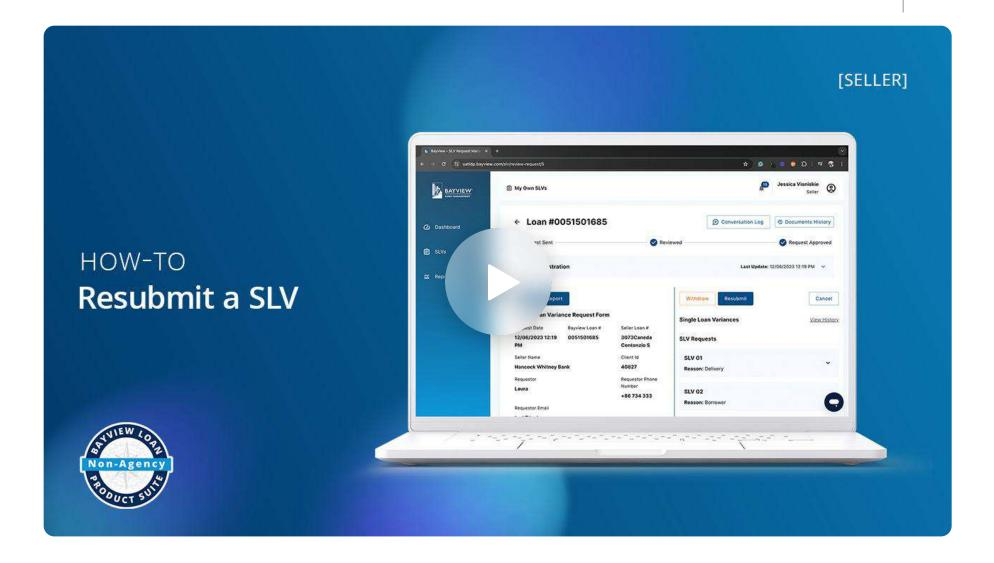
Delete A SLV

Click here to play



How To Resubmit A SLV

Click here to play





© 2024 Community Loan Servicing, LLC. NMLS #2469. This information is for lending institutions only, and not intended for use by individual consumers or borrowers. These programs are offered to qualified residential lending institutions and are not applicable to the general public or individual consumers. Equal Housing Lender.

Thank You

[SELLER RESOURCE GUIDE V.1.2]

June 2024



